# LM1877

LM1877 Dual Audio Power Amplifier



Literature Number: SNAS550A



# LM1877

# **Dual Audio Power Amplifier**

# **General Description**

The LM1877 is a monolithic dual power amplifier designed to deliver 2W/channel continuous into  $8\Omega$  loads. The LM1877 is designed to operate with a low number of external components, and still provide flexibility for use in stereo phonographs, tape recorders and AM-FM stereo receivers, etc. Each power amplifier is biased from a common internal regulator to provide high power supply rejection, and output Q point centering. The LM1877 is internally compensated for all gains greater than 10.

#### **Features**

- 2W/channel
- -65 dB ripple rejection, output referred
- -65 dB channel separation, output referred

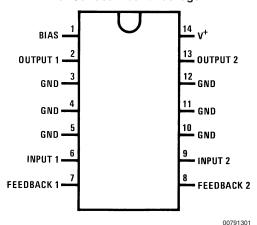
- Wide supply range, 6V-24V
- Very low cross-over distortion
- Low audio band noise
- AC short circuit protected
- Internal thermal shutdown

# **Applications**

- Multi-channel audio systems
- Stereo phonographs
- Tape recorders and players
- AM-FM radio receivers
- Servo amplifiers
- Intercom systems
- Automotive products

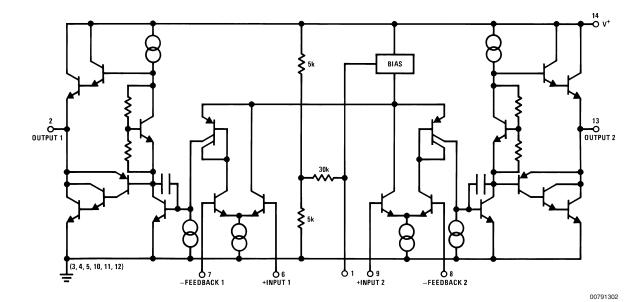
# **Connection Diagram**

Dual-In-Line Package or Surface Mount Package



Top View Order Number LM1877M-9 or LM1877N-9 See NS Package Number M14B or N14A

# **Equivalent Schematic Diagram**



# **Absolute Maximum Ratings** (Note 1)

If Military/Aerospace specified devices are required, please contact the National Semiconductor Sales Office/ Distributors for availability and specifications.

Supply Voltage 26V Input Voltage  $\pm 0.7V$  Operating Temperature  $0^{\circ}\text{C}$  to  $+70^{\circ}\text{C}$  Storage Temperature  $-65^{\circ}\text{C}$  to  $+150^{\circ}\text{C}$  Junction Temperature  $150^{\circ}\text{C}$ 

Lead Temperature

N-Package Soldering (10 sec.)

M-Package Infared (15 sec.)	220°C
M-Package Vapor Phase (60 sec.)	215°C
Thermal Resistance	
$\theta_{JC}$ (N-Package)	30°C/W
$\theta_{JA}$ (N-Package)	79°C/W
$\theta_{JC}$ (M-Package)	27°C/W
θ <sub>ΙΔ</sub> (M-Package)	114°C/W

**Note 1:** Absolute Maximum Ratings indicate limits beyond which damage to the device may occur. Operating Ratings indicate conditions for which the device is functional, but do not guarantee specific performance limits.

### **Electrical Characteristics**

 $V_S$  = 20V,  $T_A$  = 25°C, (Note 2)  $R_L$  = 8 $\Omega$ ,  $A_V$  = 50 (34 dB) unless otherwise specified

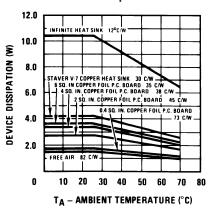
260°C

Parameter	Conditions	Min	Тур	Max	Units
Total Supply Current	$P_O = 0W$		25	50	mA
Output Power	THD = 10%				
LM1877	$V_S = 20V, R_L = 8\Omega$	2.0			W/Ch
	$V_S = 12V, R_L = 8\Omega$		1.3		W/Ch
Total Harmonic Distortion					
LM1877	f = 1 kHz, V <sub>S</sub> = 14V				
	P <sub>O</sub> = 50 mW/Channel		0.075		%
	P <sub>O</sub> = 500 mW/Channel		0.045		%
	P <sub>O</sub> = 1 W/Channel		0.055		%
Output Swing	$R_L = 8\Omega$		V <sub>s</sub> -6		Vp-p
Channel Separation	$C_F = 50 \ \mu F, \ C_{IN} = 0.1 \ \mu F,$				
	f = 1 kHz, Output Referred				
	$V_S = 20V, V_O = 4 Vrms$	-50	-70		dB
	$V_S = 7V$ , $V_O = 0.5$ Vrms		-60		dB
PSRR Power Supply	$C_F = 50 \ \mu F, \ C_{IN} = 0.1 \ \mu F,$				
Rejection Ratio	f = 120 Hz, Output Referred				
	V <sub>S</sub> = 20V, V <sub>RIPPLE</sub> = 1 Vrms	-50	-65		dB
	$V_S = 7V$ , $V_{RIPPLE} = 0.5 Vrms$		-40		dB
Noise	Equivalent Input Noise				
	$R_S = 0$ , $C_{IN} = 0.1 \mu F$ ,		2.5		μV
	BW = 20 Hz-20 kHz, Output Noise Wideband				
	$R_S = 0$ , $C_N = 0.1 \mu F$ , $A_V 200$		0.80		mV
Open Loop Gain	$R_{S} = 0$ , $f = 100 \text{ kHz}$ , $R_{L} = 8\Omega$		70		dB
Input Offset Voltage			15		mV
Input Bias Current			50		nA
Input Impedance	Open Loop		4		MΩ
DC Output Level	V <sub>S</sub> = 20V	9	10	11	V
Slew Rate			2.0		V/µs
Power Bandwidth			65		kHz
Current Limit			1.0		А

Note 2: For operation at ambient temperature greater than 25°C, the LM1877 must be derated based on a maximum 150°C junction temperature.

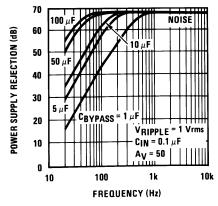
# **Typical Performance Characteristics**

#### Device Dissipation vs Ambient Temperature



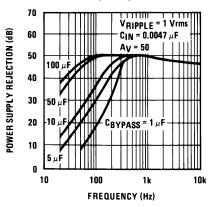
0079131

Power Supply Rejection Ratio (Referred to the Output) vs Frequency



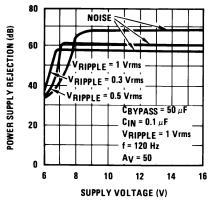
00791311

Power Supply Rejection Ratio (Referred to the Output) vs Frequency



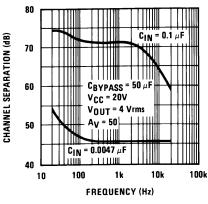
00791312

Power Supply Rejection Ratio (Referred to the Output) vs Supply Voltage



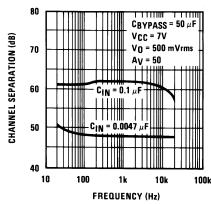
00791313

# Channel Separation (Referred to the Output) vs Frequency



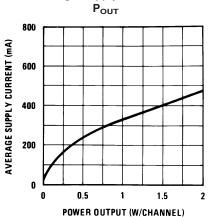
00791314

# Channel Separation (Referred to the Output) vs Frequency



00791315

# **Typical Performance Characteristics** (Continued)



**Average Supply Current vs** 

00791316

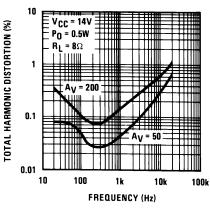
# TOTAL HARMONIC DISTORTION (%)

00791317

100k

P<sub>OUT</sub> = 0.5W





00791318

# Power Dissipation (W) Both Channels Operating

FREQUENCY (Hz)

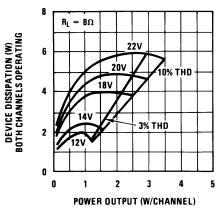
Total Harmonic Distortion vs Frequency

10

10

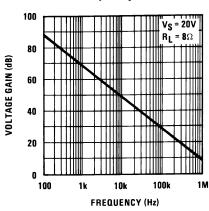
100

V<sub>CC</sub> = 20V



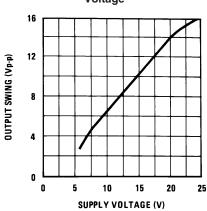
00791319

#### Open Loop Gain vs Frequency



00791320

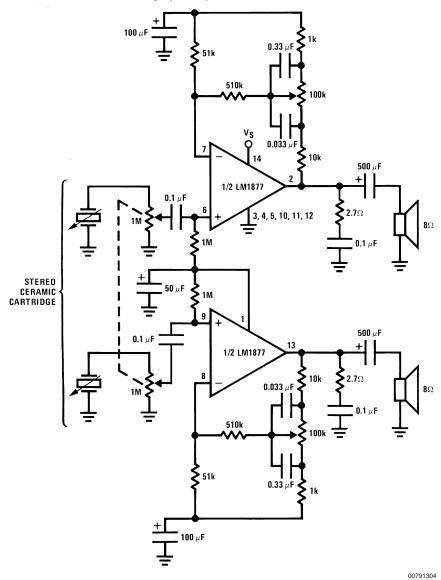
# Output Swing vs Supply Voltage



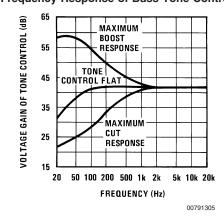
00791321

# **Typical Applications**

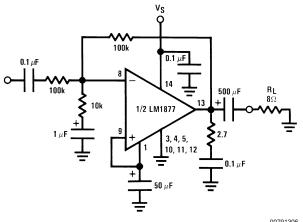
Stereo Phonograph Amplifier with Bass Tone Control



Frequency Response of Bass Tone Control



#### **Inverting Unity Gain Amplifier**

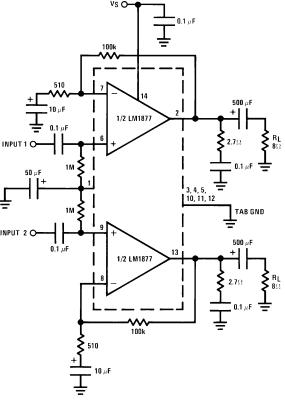


00791306

www.national.com

# Typical Applications (Continued)

Stereo Amplifier with  $A_V = 200$ 

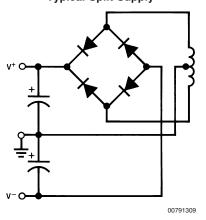


00791307

#### Non-Inverting Amplifier Using Split Supply

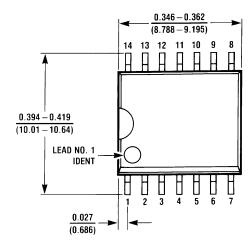
# 

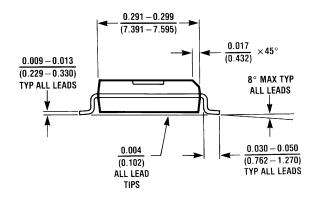
#### Typical Split Supply

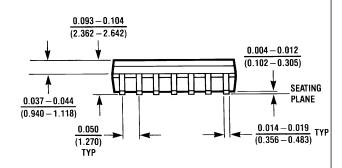


00791308

# Physical Dimensions inches (millimeters) unless otherwise noted



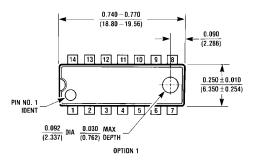


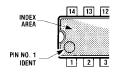


M14B (REV D)

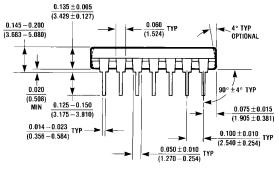
Molded SOIC Package (M) Order Number LM1877M-9 NS Package Number M14B

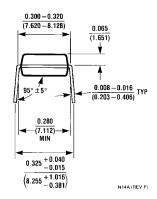
#### Physical Dimensions inches (millimeters) unless otherwise noted (Continued)





OPTION 02





Molded Dual-In-Line Package (N) Order Number LM1877N-9 NS Package Number N14A

National does not assume any responsibility for use of any circuitry described, no circuit patent licenses are implied and National reserves the right at any time without notice to change said circuitry and specifications.

For the most current product information visit us at www.national.com.

#### LIFE SUPPORT POLICY

NATIONAL'S PRODUCTS ARE NOT AUTHORIZED FOR USE AS CRITICAL COMPONENTS IN LIFE SUPPORT DEVICES OR SYSTEMS WITHOUT THE EXPRESS WRITTEN APPROVAL OF THE PRESIDENT AND GENERAL COUNSEL OF NATIONAL SEMICONDUCTOR CORPORATION. As used herein:

- Life support devices or systems are devices or systems which, (a) are intended for surgical implant into the body, or (b) support or sustain life, and whose failure to perform when properly used in accordance with instructions for use provided in the labeling, can be reasonably expected to result in a significant injury to the user.
- A critical component is any component of a life support device or system whose failure to perform can be reasonably expected to cause the failure of the life support device or system, or to affect its safety or effectiveness.

#### **BANNED SUBSTANCE COMPLIANCE**

National Semiconductor certifies that the products and packing materials meet the provisions of the Customer Products Stewardship Specification (CSP-9-111C2) and the Banned Substances and Materials of Interest Specification (CSP-9-111S2) and contain no "Banned Substances" as defined in CSP-9-111S2.



National Semiconductor Americas Customer Support Center

Email: new.feedback@nsc.com Tel: 1-800-272-9959

www.national.com

National Semiconductor
Europe Customer Support Center
Fax: +49 (0) 180-530 85 86
Email: europe.support@nsc.com

Deutsch Tel: +49 (0) 69 9508 6208 English Tel: +44 (0) 870 24 0 2171 Français Tel: +33 (0) 1 41 91 8790 National Semiconductor Asia Pacific Customer Support Center Email: ap.support@nsc.com National Semiconductor Japan Customer Support Center Fax: 81-3-5639-7507 Email: jpn.feedback@nsc.com Tel: 81-3-5639-7560

#### IMPORTANT NOTICE

Texas Instruments Incorporated and its subsidiaries (TI) reserve the right to make corrections, modifications, enhancements, improvements, and other changes to its products and services at any time and to discontinue any product or service without notice. Customers should obtain the latest relevant information before placing orders and should verify that such information is current and complete. All products are sold subject to TI's terms and conditions of sale supplied at the time of order acknowledgment.

TI warrants performance of its hardware products to the specifications applicable at the time of sale in accordance with TI's standard warranty. Testing and other quality control techniques are used to the extent TI deems necessary to support this warranty. Except where mandated by government requirements, testing of all parameters of each product is not necessarily performed.

TI assumes no liability for applications assistance or customer product design. Customers are responsible for their products and applications using TI components. To minimize the risks associated with customer products and applications, customers should provide adequate design and operating safeguards.

TI does not warrant or represent that any license, either express or implied, is granted under any TI patent right, copyright, mask work right, or other TI intellectual property right relating to any combination, machine, or process in which TI products or services are used. Information published by TI regarding third-party products or services does not constitute a license from TI to use such products or services or a warranty or endorsement thereof. Use of such information may require a license from a third party under the patents or other intellectual property of the third party, or a license from TI under the patents or other intellectual property of TI.

Reproduction of TI information in TI data books or data sheets is permissible only if reproduction is without alteration and is accompanied by all associated warranties, conditions, limitations, and notices. Reproduction of this information with alteration is an unfair and deceptive business practice. TI is not responsible or liable for such altered documentation. Information of third parties may be subject to additional restrictions.

Resale of TI products or services with statements different from or beyond the parameters stated by TI for that product or service voids all express and any implied warranties for the associated TI product or service and is an unfair and deceptive business practice. TI is not responsible or liable for any such statements.

TI products are not authorized for use in safety-critical applications (such as life support) where a failure of the TI product would reasonably be expected to cause severe personal injury or death, unless officers of the parties have executed an agreement specifically governing such use. Buyers represent that they have all necessary expertise in the safety and regulatory ramifications of their applications, and acknowledge and agree that they are solely responsible for all legal, regulatory and safety-related requirements concerning their products and any use of TI products in such safety-critical applications, notwithstanding any applications-related information or support that may be provided by TI. Further, Buyers must fully indemnify TI and its representatives against any damages arising out of the use of TI products in such safety-critical applications.

TI products are neither designed nor intended for use in military/aerospace applications or environments unless the TI products are specifically designated by TI as military-grade or "enhanced plastic." Only products designated by TI as military-grade meet military specifications. Buyers acknowledge and agree that any such use of TI products which TI has not designated as military-grade is solely at the Buyer's risk, and that they are solely responsible for compliance with all legal and regulatory requirements in connection with such use.

TI products are neither designed nor intended for use in automotive applications or environments unless the specific TI products are designated by TI as compliant with ISO/TS 16949 requirements. Buyers acknowledge and agree that, if they use any non-designated products in automotive applications, TI will not be responsible for any failure to meet such requirements.

Following are URLs where you can obtain information on other Texas Instruments products and application solutions:

Products	Applications
----------	--------------

Audio www.ti.com/audio Communications and Telecom www.ti.com/communications **Amplifiers** amplifier.ti.com Computers and Peripherals www.ti.com/computers dataconverter.ti.com Consumer Electronics www.ti.com/consumer-apps **Data Converters DLP® Products** www.dlp.com **Energy and Lighting** www.ti.com/energy DSP dsp.ti.com Industrial www.ti.com/industrial Clocks and Timers www.ti.com/clocks Medical www.ti.com/medical Interface interface.ti.com Security www.ti.com/security

Logic logic.ti.com Space, Avionics and Defense www.ti.com/space-avionics-defense

Power Mgmt power.ti.com Transportation and Automotive www.ti.com/automotive
Microcontrollers microcontroller.ti.com Video and Imaging www.ti.com/video

RFID <u>www.ti-rfid.com</u>
OMAP Mobile Processors www.ti.com/omap

Wireless Connectivity <u>www.ti.com/wirelessconnectivity</u>

TI E2E Community Home Page <u>e2e.ti.com</u>