

Introducing

Generation II PARALIGHT QSFP+ Active Optical Cable Assemblies for High Speed Interconnects

Our TE Connectivity PARALIGHT QSFP+ active optical cable assemblies use state-of-theart technology to provide cost effective high data throughput interconnects. The cables incorporate E/O and O/E conversion built into the connector shell to yield a dramatic improvement in PCB real estate utilization.

Using 850 nm VCSEL technology, the 10 Gb/s active cable assemblies will operate over a data rate of 2.5 to 10 Gb/s per lane with an aggregate data rate of 40 Gb/s.

They are available in lengths up to 100 meters using 50 micron fiber. Longer lengths available upon request. The EOE circuitry is designed for use with 8B/10B encoded data streams, such as InfiniBand, Fibre Channel, and XAUI.

QSFP connector style supports connections for an I2C serial interface, which can be used to identify the product and performance capabilities.





KEY FEATURES

- Generation II PARALIGHT QSFP+ Active Optical Cable Assemblies feature fully integrated optical engines that use less power, are lower in cost and offer higher performance.
- 4 transmit and 4 receive channels at
- 10 Gb/s channel.
- Industry standard QSFP Connectors.
- Internally terminated optics no optical connector to clean.
- Differential data I/O per InfiniBand version 1.2.1.
- Passively cooled design low thermal resistance heat path from chip to connector shell.
- Small diameter cable (3.0mm).
- Light weight.
- Tight bend radius.

APPLICATIONS

- High performance computing clusters
- Supercomputers
- High end servers
- Mass storage
- · Metro network switch/cross connect
- · High end carrier class routers
- SDR, DDR, and QDR InfiniBand applications
- Other 2.5-10.0 Gb/s applications (e.g. 10 Gb Fibre Channel ISL or 10 Gig Ethernet XAUI on ports providing InfiniBand pinout 3.3 V power)

MECHANICAL/ENVIRONMENTAL

- Up to 100 meters longer lengths available upon request
- 25 mm bend radius
- · Storage temperature -20°C to 85°C

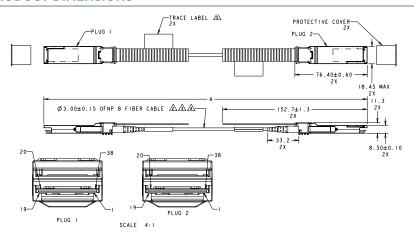
MATERIALS

- OFNP/CSA-FT-6 (plenum) cable
- · OFN-LS (LSZH rated) cable available upon request

SPECIFICATIONS

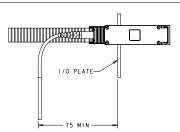
• Product Specification 108-2397


PRODUCT DIMENSIONS



FRONT PANEL DOOR CLEARANCE

TYPICAL 10 Gb/s EYE DIAGRAM (PRBS2^7-1 WITH CROSSTALK)







PARALIGHT ASSEMBLY PART NUMBER TABLE

Length (Meters)	Cable Type	10Gb/s QSFP-QSFP Part Numbers
1	OFNP*	1-2123287-2
2	OFNP*	2123287-1
3	OFNP*	2123287-2
5	OFNP*	2123287-3
7	OFNP*	1-2123287-3
10	OFNP*	2123287-4
15	OFNP*	2123287-5
20	OFNP*	2123287-6
25	OFNP*	2123287-7
30	OFNP*	2123287-8
40	OFNP*	2123287-9
50	OFNP*	1-2123287-0
100	OFNP*	1-2123287-1

*OFNP = Optical Fiber Nonconductive Plenum Note: Longer lengths available upon request.

Note: All part numbers are RoHS compliant.

10 GB/S SPECIFICATIONS

General Specifications

Symbol	Parameter	Min.	Typical	Max.	Unit	Notes
	Data Rate/Channel	2.5	_	10	Gb/s	1
Тс	Operating Ambient Temperature	0	_	70	°C	2
Vcc	Supply Voltage	3.13	3.3	3.47	V	
	Total Power Dissipation	_	0.73	0.85	W	3
	Fiber Core Diameter	_	50	_	m	

^{1.} Test pattern PRBS 2E7-1

Transmitter Electrical Specifications

Symbol	Parameter	Min.	Typical	Max.	Unit	Notes
	Input Common Mode	0	_	Vcc	V	1
V_diff_IN	Differential data swing	500	_	1600	mVpp	
Rin	Differential Input Impedance	80	100	120	Ω	

^{1.} Internally AC coupled.

Receiver Electrical Specifications

Symbol	Parameter	Min.	Typical	Max.	Unit	Notes
	Output Common Mode	-	-	_	V	1
V_diff_OUT	Differential data swing	200	250	1200	mVpp	
Rout	Differential Output Impedance	_	100	_	Ω	
TJ	Total Jitter (p-p)	_	_	0.42	UI	2
∆T ch-ch	Skew	_	_	200	ps	

^{1.} Internally AC coupled.

Mechanical Specifications

Symbol	Parameter	Value	Unit	Notes
	Off Axis Load	22.2	N	
	Retention Load	90	N	
	Durability	200	Cycles	

INVISIBLE LASER RADIATION DO NOT VIEW DIRECTLY WITH OPTICAL INSTRUMENTS "(MARMIFIERS)" CLASS 1M LASER PRODUCT 840-850nm, 700vW

Mechanical Specifications

Symbol	Parameter	Compliance		
	Preliminary Eye Safety Classification	1M		
	Electrostatic Discharge (ESD)	JESD22-A114D, Class 1 (1000 volts), human body model.		

Note: Optical energy contained within cable.

CAUTION: Do not cut optical cable. Viewing the cut fiber ends, especially with certain optical instruments (for example, eye loupes, magnifiers, and microscopes) may pose an eye hazard.

This product is classified as a Class 1M Laser product in accordance with IEC 60825-1:2007 and complies with 21CFR 1040.10 and 1040.11 except for deviations pursuant to laser notice No. 50, dated 24-Jun-2007

Note: The TUV Bauartmark does not apply to LSZH assemblies





Central office environment per GR-468-CORE.

^{3.} Per end

^{2.} Total jitter is specified at a BER of 10^-12 using PRBS 2^7-1.

FOR MORE INFORMATION

te.com/products/paralight

TE Technical Support Center

USA: +1 (800) 522-6752
Canada: +1 (905) 475-6222
Mexico +52 (0) 55-1106-0800
Latin/S. America: +54 (0) 11-4733-2200
Germany: +49 (0) 6251-133-1999
UK: +44 (0) 800-267666
France: +33 (0) 1-3420-8686
Netherlands: +31 (0) 73-6246-999
China: +86 (0) 400-820-6015

Part numbers in this brochure are RoHS Compliant*, unless marked otherwise

te.com

© 2011 Tyco Electronics Corporation, a TE Connectivity Ltd. Company. All Rights Reserved. 1-1773459-9 CIS PDF 03/2011

PARALIGHT, TE Connectivity and TE connectivity (logo) are trademarks. Other logos, product and/or company names might be trademarks of their respective owners.

Fibre Channel is a trademark of the Fibre Channel Industry Association. INFINIBAND is a trademark of the InfiniBand Trade Association. XAUI is a trademark of the 10Gigabit Ethernet Alliance XAUI Interoperability Group.



TE