

LARISA-W-CLIP8

~50° wide beam. Clip fastening for 0.8 mm thick PCB

TECHNICAL SPECIFICATIONS:

Dimensions 9.9 mm
Height 7.5 mm
Fastening glue, clips
ROHS compliant yes 1



MATERIAL SPECIFICATIONS:

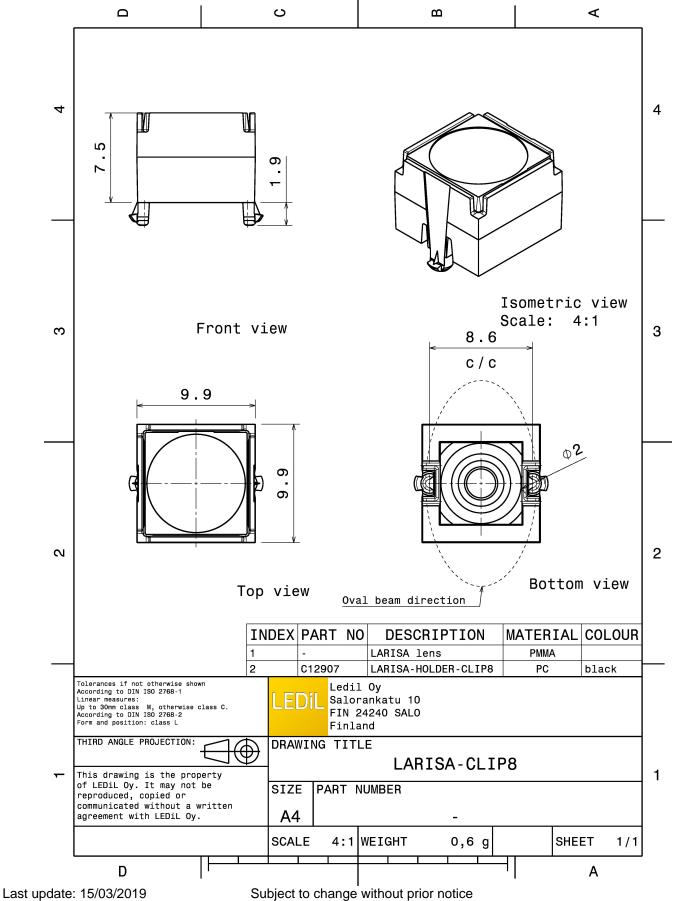
Component	Туре	Material	Colour	Finish
LARISA-W	Single lens	PMMA	clear	
LARISA-HOLDER-CLIP8	Holder	PC	black	

ORDERING INFORMATION:

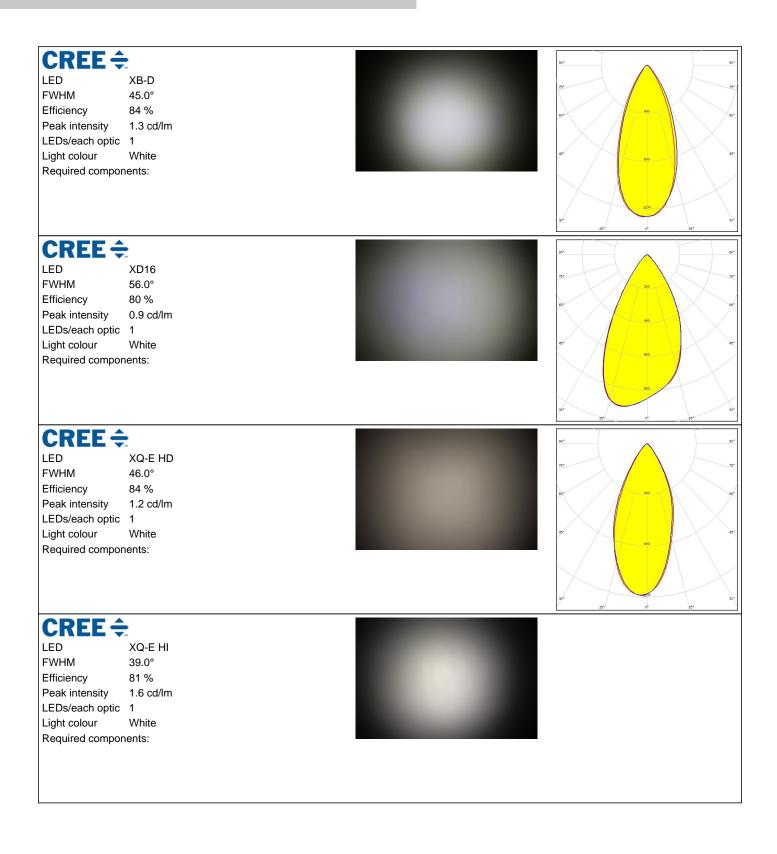
» Box size: 300 x 250 x 250 mm

Component		Qty in box	MOQ	MPQ	Box weight (kg)
CP12944 LARISA-W-CLIP8	Single lens	10000	300	100	6.6

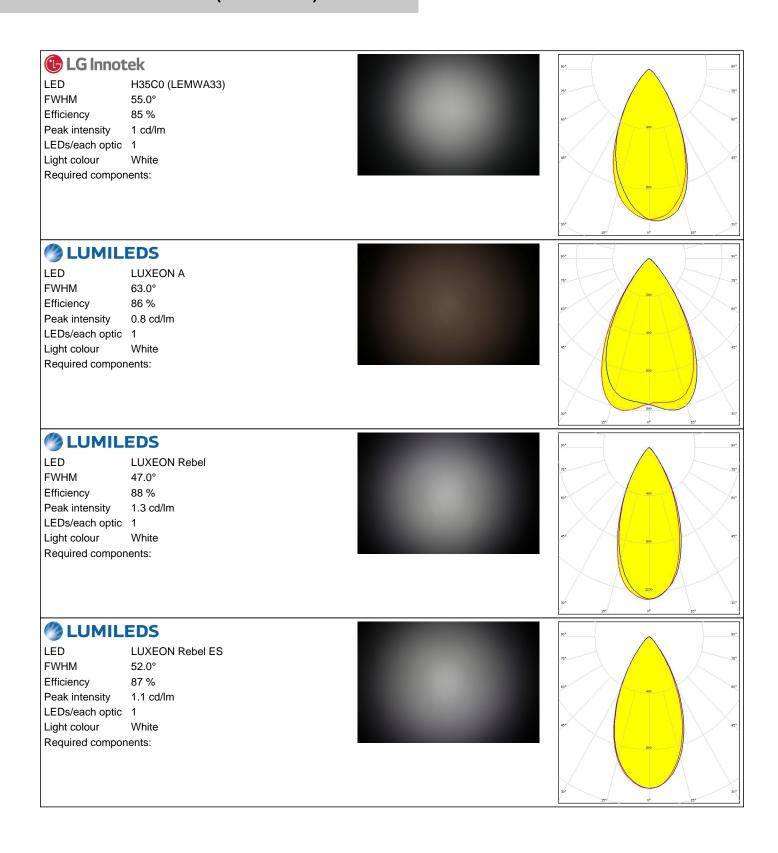




PHOTOMETRIC DATA (MEASURED):



PHOTOMETRIC DATA (MEASURED):



PHOTOMETRIC DATA (MEASURED):

MUMILEDS

LED LUXEON Z
FWHM 32.0°
Efficiency 85 %
Peak intensity 2.1 cd/lm
LEDs/each optic 1
Light colour White
Required components:

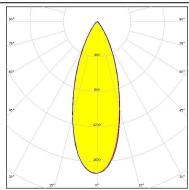


MUMILEDS

LED LUXEON Z ES

FWHM 37.0°
Efficiency 88 %
Peak intensity 1.7 cd/lm
LEDs/each optic 1
Light colour White
Required components:



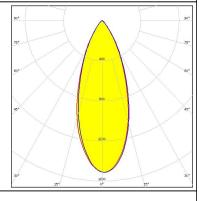


WNICHIA

LED NCSxx19A
FWHM 39.0°
Efficiency 85 %
Peak intensity 1.5 cd/lm
LEDs/each optic 1
Light colour White

Required components:





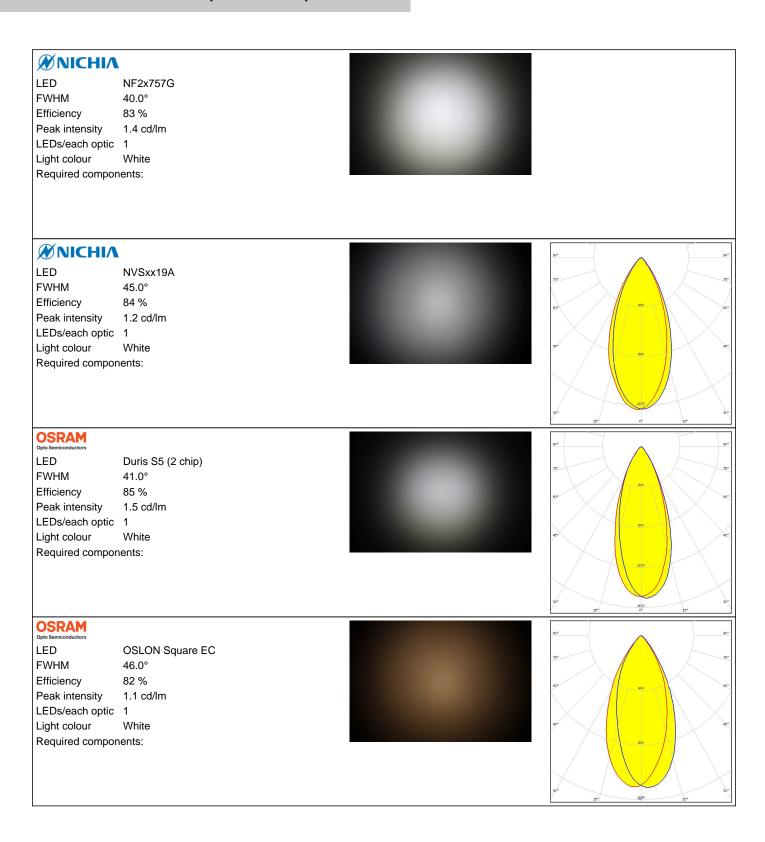
WNICHIA

LED NF2x757A
FWHM 37.0°
Efficiency 84 %
Peak intensity 1.7 cd/lm
LEDs/each optic 1

Light colour White Required components:



PHOTOMETRIC DATA (MEASURED):





PHOTOMETRIC DATA (MEASURED):

OSRAM Opto Semiconductors

LED OSLON SSL 150

FWHM 55.0°
Efficiency 86 %
Peak intensity 1.2 cd/lm
LEDs/each optic 1
Light colour White
Required components:





PHOTOMETRIC DATA (SIMULATED):

OSRAM Opto Semiconductors

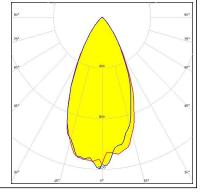
Light colour

Required components:

LED OSLON SSL 80

White

FWHM 49.0° Efficiency 83 % Peak intensity 1.2 cd/lm LEDs/each optic 1





GENERAL INFORMATION:

NOTE: The typical beam angle will be changed by different color, chip size and chip position tolerance. The typical total beam angle is the full angle measured where the luminous intensity is half of the peak value.

MATERIALS:

As part of our continuous research and improvement processes, and to ensure the best possible quality and availability of our products, LEDiL reserves the right to change material grades without notice.

PRODUCT DATA USER AGREEMENT AND DISCLAIMER:

The measured data in the provided downloadable LEDiL Product Datasheets and Mechanical 2D-Drawings is rounded and provided as reference for planning. LEDiL Oy's optical specifications have been verified by conducting performance testing of the products in accordance with the company's quality system. The reported data are averaged results of multiple measurements with typical variation. LEDiL Oy reserves the right to without prior notification make changes and improvements to its products.

LEDiL Oy assumes neither warranty, nor guarantee nor any other liability of any kind for the contents and correctness of the provided data. The provided data has been generated with highest diligence but the provided data may in reality not represent the complete possible variation range of all intrinsic parameters. Therefore, in certain cases a deviation from the provided data could occur.

LEDiL Oy reserves the right to undertake technical changes of its products without further notification which could lead to changes in the provided data. LEDiL Oy assumes no liability of any kind for the possible deviation from any provided data or any other damage resulting from the usage of the provided data.

The user agrees to this disclaimer and user agreement with the download or usage of the provided files.

LEDIL Oy

Joensuunkatu 13 FI-24240 SALO Finland

LEDiL Inc.

228 West Page Street Suite D Sycamore IL 60178 USA

Local sales and technical support

www.ledil.com/ where_to_buy

Shipping locations

Salo, Finland Hong Kong, China

Distribution Partners

www.ledil.com/ where_to_buy