

KSM26RD8L/16MEI

16GB 2Rx8 2G x 72-Bit PC4-2666 CL19 Registered w/Parity VLP 288-Pin DIMM

DESCRIPTION

Kingston's KSM26RD8L/16MEI is a 2G x 72-bit (16GB) DDR4-2666 CL19 SDRAM (Synchronous DRAM) registered w/parity, 2Rx8, ECC, VLP (very low profile) memory module, based on eighteen 1G x 8-bit FBGA components. The SPD is programmed to JEDEC standard latency DDR4-2666 timing of 19-19-19 at 1.2V. Each 288-pin DIMM uses gold contact fingers. The electrical and mechanical specifications are as follows:

FEATURES

- Power Supply: VDD = 1.2V
- VDDQ = 1.2V
- VPP = 2.5V
- VDDSPD = 2.25V to 2.75V
- · Functionality and operations comply with the DDR4 SDRAM datasheet
- 16 internal banks
- Bank Grouping is applied, and CAS to CAS latency (tCCD_L, tCCD_S) for the banks in the same or different bank group accesses are available
- Data transfer rates: PC4-2666, PC4-2400, PC4-2133, PC4-1866, PC4-1600
- Bi-Directional Differential Data Strobe
- 8 bit pre-fetch
- Burst Length (BL) switch on-the-fly BL8 or BC4(Burst Chop)
- · Supports ECC error correction and detection
- On-Die Termination (ODT)
- · Temperature sensor with integrated SPD
- This product is in compliance with the RoHS directive.
- · Per DRAM Addressability is supported
- Internal Vref DQ level generation is available
- · Write CRC is supported at all speed grades
- CA parity (Command/Address Parity) mode is supported

SPECIFICATIONS

| CL(IDD) | 19 cycles | |
|---|-------------------|--|
| Row Cycle Time (tRCmin) | 45.75ns(min.) | |
| Refresh to Active/Refresh Command Time (tRFCmin) | 350ns(min.) | |
| Row Active Time (tRASmin) | 32ns(min.) | |
| Maximum Operating Power | * | |
| UL Rating | 94 V - 0 | |
| Operating Temperature | 0° C to +85° C | |
| Storage Temperature | -55° C to +100° C | |
| | | |

^{*} See IDD Table (page2)

Module Assembly

DRAM: MICRON (E-DIE)
RCD: IDT

Continued >>


kingston.com

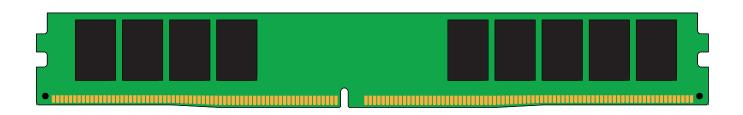
IDD Specifications


| Symbol | 2666 | Units |
|--------------------|-------|-------|
| I _{DD0} | 684 | mA |
| I _{PP0} | 54 | mA |
| I _{DD1} | 792 | mA |
| I _{DD2N} | 630 | mA |
| I _{DD2NT} | 675 | mA |
| I _{DD2P} | 450 | mA |
| I _{DD2Q} | 540 | mA |
| I _{DD3N} | 918 | mA |
| I _{PP3N} | 54 | mA |
| I _{DD3P} | 702 | mA |
| I _{DD4R} | 1629 | mA |
| I _{DD4W} | 1458 | mA |
| I _{DD5R} | 774 | mA |
| I _{PP5R} | 72 | mA |
| I _{DD6N} | 612 | mA |
| I _{DD6E} | 828 | mA |
| I _{DD6R} | 378 | mA |
| I _{DD6A} | 154.8 | mA |
| I _{DD6A} | 378 | mA |
| I _{DD6A} | 558 | mA |
| I _{PP6X} | 90 | mA |
| I _{DD7} | 1881 | mA |
| I _{PP7} | 162 | mA |
| I _{DD8} | 450 | mA |

kingston.com Document No. 4808622B Page 2

MODULE DIMENSIONS







The product images shown are for illustration purposes only and may not be an exact representation of the product. Kingston reserves the right to change any information at anytime without notice.