	· · · · · · · · · · · · · · · · · · ·			CATION ARE	AS VIEW D.	USER.	г	
PRODUCT NO. 71299-XXXXX	PUSH-ROD LOCATION	STAND-OFF HEIGHT	HEADE 7124	A PER ASSY 19–XXXX OR 19–XXXX		B ANISM ASSY 36—XXXXX	© MATING RECEPTACLE	MOUNTING STYLE TO PCB AND PUSH-ROD SIDE
000CA	RIGHT	0.0	ر	0000	723:	36-000CA		
020CA	RIGHT	2.2	C	0022	723:	36-022CA		
040CA	RIGHT	4.3	C	043	723	36-043CA		
050CA	RIGHT	5.0	СС	0050	723:	36-050CA		PCB
050FA (2)	RIGHT	5.0	C	0050	723	36-050FA		
100CA	LEFT	0.0	C	0000	723	36-100CA	100 POSITION	
120CA	LEFT	2.2	C	0022	723	36-122CA	(2X50) 0.8mm RECEPTACLE	
140CA	LEFT	4.3	C	043	723	36-143CA	PART NO. 73277-101000	PCB
150CA	LEFT	5.0	C	0050	723	36-150CA	PURCHASE	
005CA	RIGHT	0.0	C	0500	723	36-000CA	SEPARATELY	
025CA	RIGHT	0.0	C	0522	723	36-000CA		
045CA	RIGHT	0.0	C	0543	723	36-000CA		
055CA	RIGHT	0.0	C	0550	723:	36-000CA	]	PCB
105CA	LEFT	0.0	ر	0500	7233	36-100CA		
125CA	LEFT	0.0	c	0522	7233	36-100CA		
145CA	LEFT	0.0	C	0543	7233	36-100CA	7	
155CA	LEFT	0.0	0	0550	7233	36-100CA	7	∽ PCB

3

## ORDERING INFORMATION

ORDER:

1

- EJECT HEADER ASSY (71299-XXXXX/XXXXLF) 1.
- 2. MATING RECEPTACLE (73277-101000/101402LF)

- NOTE: 1. SEE 71240 FOR DOUBLE-DECK APPLICATIONS.
- 2. PUSH BUTTON LENGTH IS 21mm FOR 71299-050FA & 71299-050FALF(LEAD-FREE TYPE)

2

mat	ʻl. c	ode				surf	ace		tolerance			pro	jectio	n	ргос	tout	fam	ily						
						ISO 1302 tolerances unle			ISO 406 ISO 1			101 0 -		1										
ltr	ecn		dr	dat			ance	s unla	ess c	otherw	rise s	pecifi	<b>2</b> 4 \	J	title	e								
L	V20	120	RGD	GD1/18/02 05/29/03 07/12/04 02/16/05					.X±.3 MM (				CARDBUS SINGLE DECK											
М	V03-	-0552	WL			ang	ιes	inear	.XX±.13 .XXX±.051		] <del></del>			ASSY SMT TYPE 123										
Ν	T04-	0316	WL			±2	$\cdot$				sca	le1:1		TASSI SIMI TIFL TZS					5	Í				
Ρ	N05-	-0034	WB	02/1	16/05	dr		R.GRA	ΡE	7/3	/96				dwg	по			s	sheet	1 0	f 11	size	Í I
R	N08-	-0060	ΜZ			06/20/08		engr	1	D.BRA	NN 7/3		/96				71299					Δ.	Í	
						chr	1	D.BRA	NN	7/3	/96		J	/			/		. 9	3	A4			
						appd	1	D.BRA	NN	7/3	/96		~		type	5	CUS	TOM	IER			Draw	ing	
she	et	revis	ion	R	R	R	R	R	R	R	R	R	R	R										Í I
inde	ex	she	et	1	2	3	4	5	6	7	8	9	10	11										
	וסכ	<b>N</b> -	Re	v:F	2	S	ТАТ	'US·	Re	lea	ise	d	Pri	nted	· Ma	av 07	7 20	00	6					

form: A3

D

(

FCI CONFIDENTIAL

(

ັງ

This document is the property of and embodies CONFIDENTIAL and PROPRIETARY information of FCL. No part of the information-stratem on this document may be used in any vay or disclosed to others distribut the written consent of FCL.

(

FClconnect

Α

С

		1		2 3			4	5	6
		DESCRIPTION: AB	BOVE PCB, DEC	CK AND PUSH	ROD LOCATION ARE A	AS VIEW BY USER.	1		
$\bigcirc$		PRODUCT NO. 71299-XXXXX	PUSH-ROD LOCATION	STAND-OFF HEIGHT	(A) HEADER ASSY 71249–XXXX OR 61519–XXXX	B MECHANISM ASSY 72336-XXXXX	© MATING RECEPTACLE	MOUNTING STYLE TO PCB AND PUSH-ROD SIDE	
FCI CONFIDENTIAL		000CALF	RIGHT	0.0	0000MLF	72336-000CA			
<b>N</b>		020CALF	RIGHT	2.2	0022MLF	72336-022CA	100 POSITION		
<u>I</u>		040CALF	RIGHT	4.3	0043MLF	72336-043CA	(2X50) 0.8mm RECEPTACLE		
		050CALF	RIGHT	5.0	0050MLF	72336-050CA	PART_NO. 73277-101000_OR	▶ РСВ	
ວ		050FALF(2)	RIGHT	5.0	0050MLF	72336-050FA	73277-101402LF PURCHASE		
FCI		100CALF	LEFT	0.0	0000MLF	72336-100CA	SEPARATELY		
_		120CALF	LEFT	2.2	0022MLF	72336-122CA			
$\bigcirc$		140CALF	LEFT	4.3	0043MLF	72336-143CA		PCB	
$\bigcirc$		150CALF	LEFT	5.0	0050MLF	72336-150CA			
		151CALF	LEFT	5.0	0050MLF	52219-150HAM			
		005CALF	RIGHT	0.0	0500MLF	72336-000CA			
В		025CALF	RIGHT	0.0	0522MLF	72336-000CA			В
Ĵ,		045CALF	RIGHT	0.0	0543MLF	72336-000CA			
t.com		055CALF	RIGHT	0.0	0550MLF	72336-000CA		▶ РСВ	
FCIconnect.co		105CALF	LEFT	0.0	0500MLF	72336-100CA			
, FClco		125CALF	LEFT	0.0	0522MLF	72336-100CA			
others		145CALF	LEFT	0.0	0543MLF	72336-100CA		and the second s	
formatio osed t		155CALF	LEFT	0.0	0550MLF	72336-100CA	]	PCB	
ry or and embodies the information that and FCL. No part of the information there sed in any way or disclosed the others of FCL.		156CALF	LEFT	0.0	0550MLF	52219-100HAM			с
PROPHETARY information of FCL, Mo on this document in or FCL, Mo without the written consent of FCL Copyright FCL.	1.	ORDER: 1. EJECT HE		1299–XXXXX. 3277–10100 CK APPLICATI	0/101402LF) ONS.	mat'l. code <u>Ltr ecn no dr</u> <u>R</u> <u>Ltr ecn no dr</u> <u>R</u> <u>Ltr ecn no dr</u> <u>R</u> <u>R</u> <u>R</u> <u>R</u> <u>R</u> <u>R</u> <u>R</u> <u>R</u>	ISO 1302 ISO date tolerances unless angles tinear	erance projection 406 ISO 101 otherwise specified X±.3 (X±.13 MM (X±.13 MM (X±.051 scale1:1 7/3/96 7/2 7 7 7 7 7 7 7 7 7 7 7 7 7	E DECK E 123 2 of 11size A4 Drawing
D		& 71299–050	+ALF(LEAD-FR			sheet <u>revision</u> index sheet			D
	form: A3	1		2		3	PDM: Rev:R	STATUS: Released Printed: May 07	, 2009 6

Э) В

FClconnect.com

This document is the property of and embodies CONFIDENTIAL and PROPRIETARY information of FCL. No part of the information They on this document may be used in any vay or disclosed for other without the written consent of FCL. Copyright FCL.

			A	B	©	
PRODUCT NO. 71299–XXXXX	PUSH-ROD LOCATION	STAND-OFF HEIGHT	HEADER ASSY 71249-XXXX	MECHANISM ASSY 72337-XXXX	MATING RECEPTACLE	MOUNTING STYLE TO PCB AND PUSH-ROD SIDE
520CA	RIGHT	2.2	5022	72337-122CA		
540CA	RIGHT	4.3	5043	72337–143CA	7	∠ РСВ
550CA	RIGHT	5.0	5050	72337-150CA	7	ana
520CALF	RIGHT	2.2	5022LF	72337-122CA		
540CALF	RIGHT	4.3	5043LF	72337-143CA		
550CALF	RIGHT	5.0	5050LF	72337-150CA		
620CA	LEFT	2.2	5022	72337-022CA	100 POSITION	
640CA	LEFT	4.3	5043	72337–043CA	(2X50) 0.8mm	PCB
650CA	LEFT	5.0	5050	72337-050CA	RECEPTACLE	anangana anangana anangana anangana
620CALF	LEFT	2.2	5022LF	72337-022CA	PART NO. 73277-101000	
640CALF	LEFT	4.3	5043LF	72337–043CA	73277-101402LF	
650CALF	LEFT	5.0	5050LF	72337-050CA		
525CA	RIGHT	0.0	5522	72337-100CA		
545CA	RIGHT	0.0	5543	72337-100CA		∠→ PCB
555CA	RIGHT	0.0	5550	72337-100CA		
① 555DA	RIGHT	0.0	5550	72337-100DA	]	
525CALF	RIGHT	0.0	5522LF	72337-100CA	]	
545CALF	RIGHT	0.0	5543LF	72337-100CA	]	
555CALF	RIGHT	0.0	5550LF	72337-100CA		
① 555DALF	RIGHT	0.0	5550LF	72337-100DA		
625CA	LEFT	0.0	5522	72337-000CA	] [	
645CA	LEFT	0.0	5543	72337-000CA		PCB
655CA	LEFT	0.0	5550	72337-000CA		
625CALF	LEFT	0.0	5522LF	72337-000CA		
645CALF	LEFT	0.0	5543LF	72337-000CA		
655CALF	LEFT	0.0	5550LF	72337-000CA	7	

3

ORDER:

- 1. EJECT HEADER ASSY (71299-XXXXX/XXXXLF)
- MATING RECEPTACLE (73277-101000/101402LF) 2.

## NOTES:

(1) 555DA HAS 15.6mm PUSH BUTTON RETURN LENGTH INSTEAD OF 13.0mm.

1

2. BELOW P.C.B., 0.0mm STAND-OFF IS NOT AVAILABLE.

2

mat'l. code				surface					proj	on	product family								1					
						ISO 1302		ISO 406 ISO .ess otherwise s		1101		1												
ltr	ecn	no	dr	dat	e	toler	ances	s unle	ess o	therw	vise s	pecifi	2	J	title	2								1
R						angl	.es li	inear		X±.3 X±.1		+	ΜМ	4		RD	BU	S SM	SIN	IGL	E		ζK	
					±2* dr		•		.XXX±.051		)51	scal	ale1:1		ASSY SMT TYPE 123						0			
							dr R.GRAF		R.GRAPE		/96				dwg	по			s	heet	t 3of11siz			1
						engr	1	D.BRAN		7/3	3/96 3/96		Ć			71299						A4		
								[	D.BRAI	NN		7/3			7	/1233 P					H4			
					appd	[	D.BRAI	NN	7/3	/96		~		type	2	CUS	TOM	IER		[	Draw	ing		
she	sheet rev index sh		sion																					1
inde			et																					1
				F	D	<b>M</b> :	Re	v:F	2	S	TAT	US:	Re	lea	ise	d	Pri	nted	: Ma	av 0	7.20	0.9	6	-

form: A3

D

FCI CONFIDENTIAL

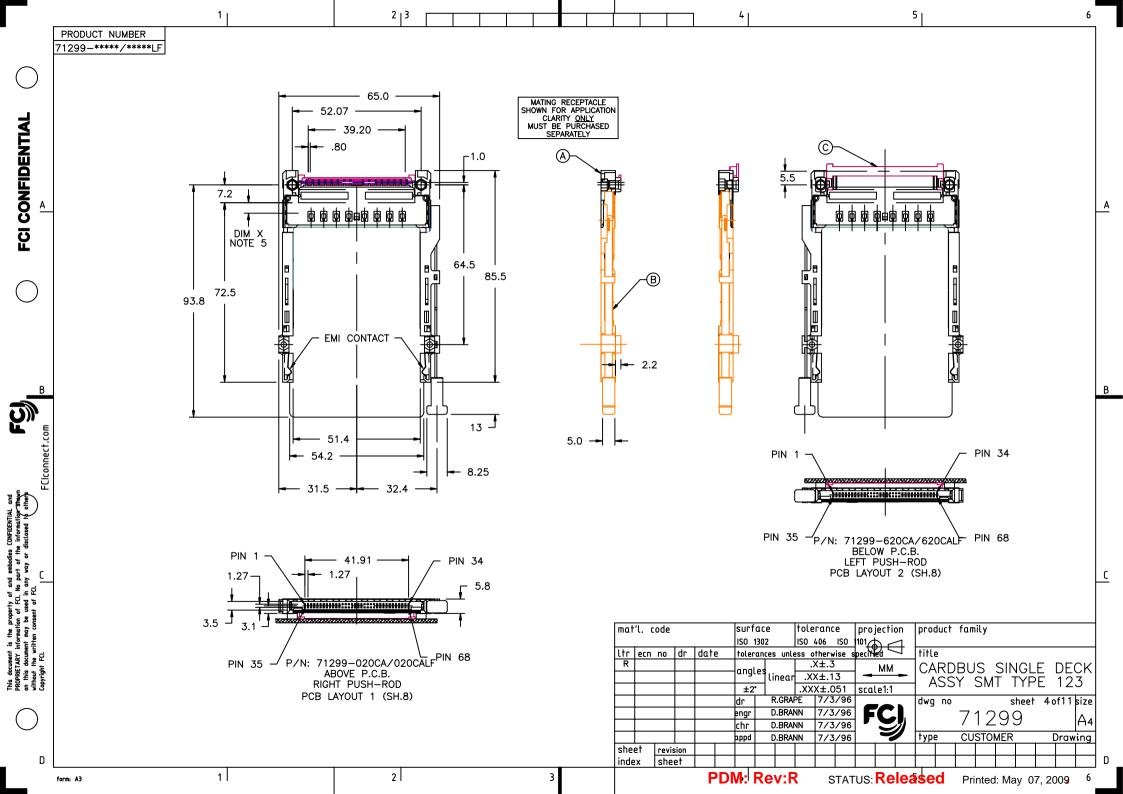
**J** 

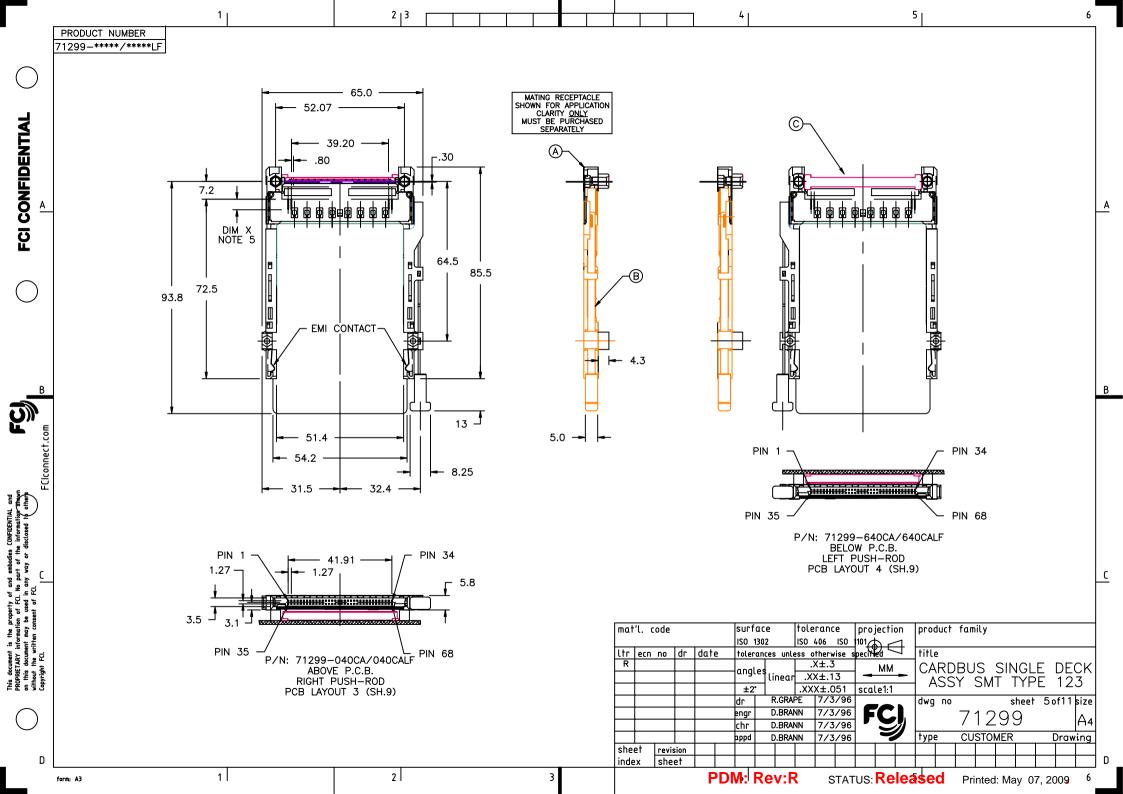
This document is the property of and embodies CONFIDENTIAL and PROPRIETARY information of FCI. No part of the information strangement on this document may be used in any vay or disclosed for others without the written consent of FCI.

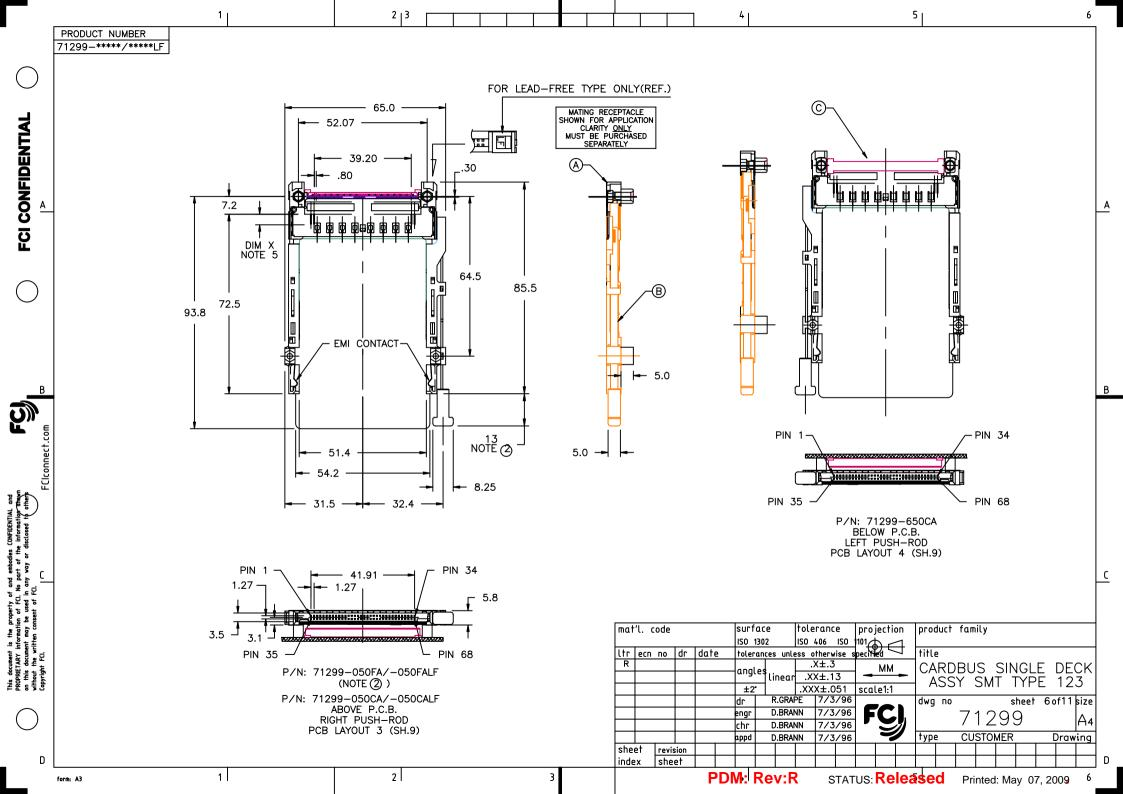
(

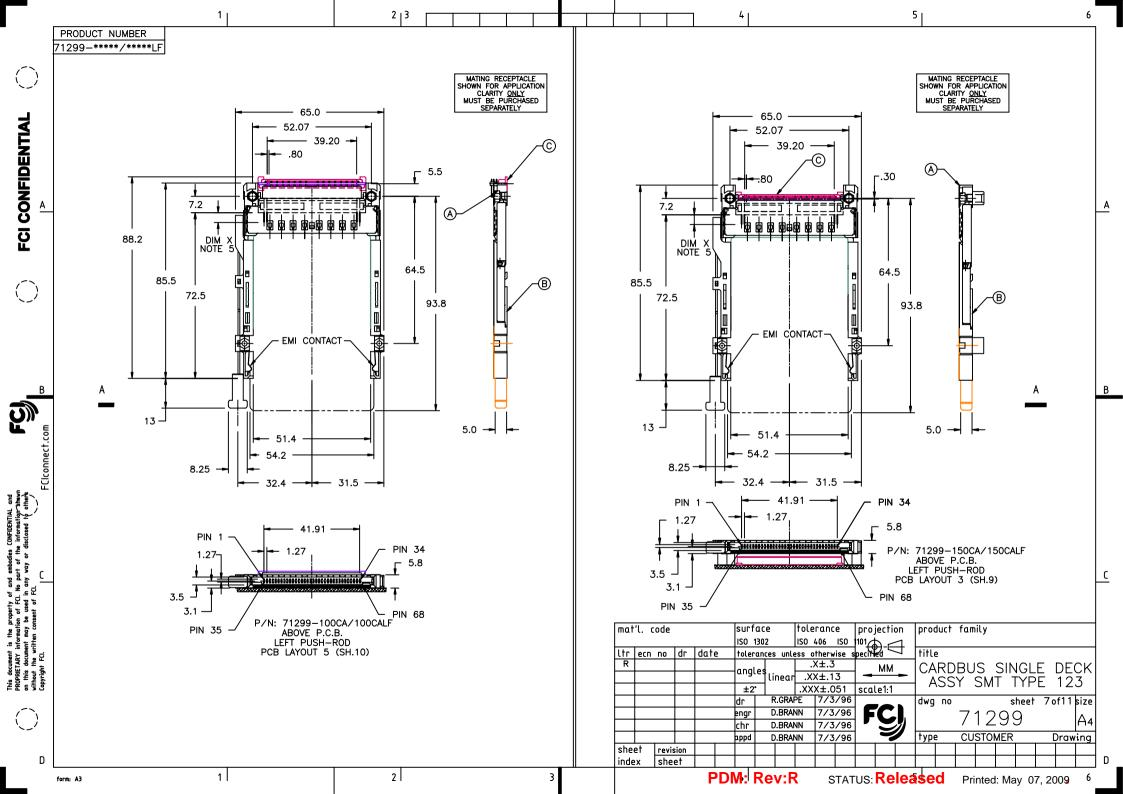
FClconnect.co

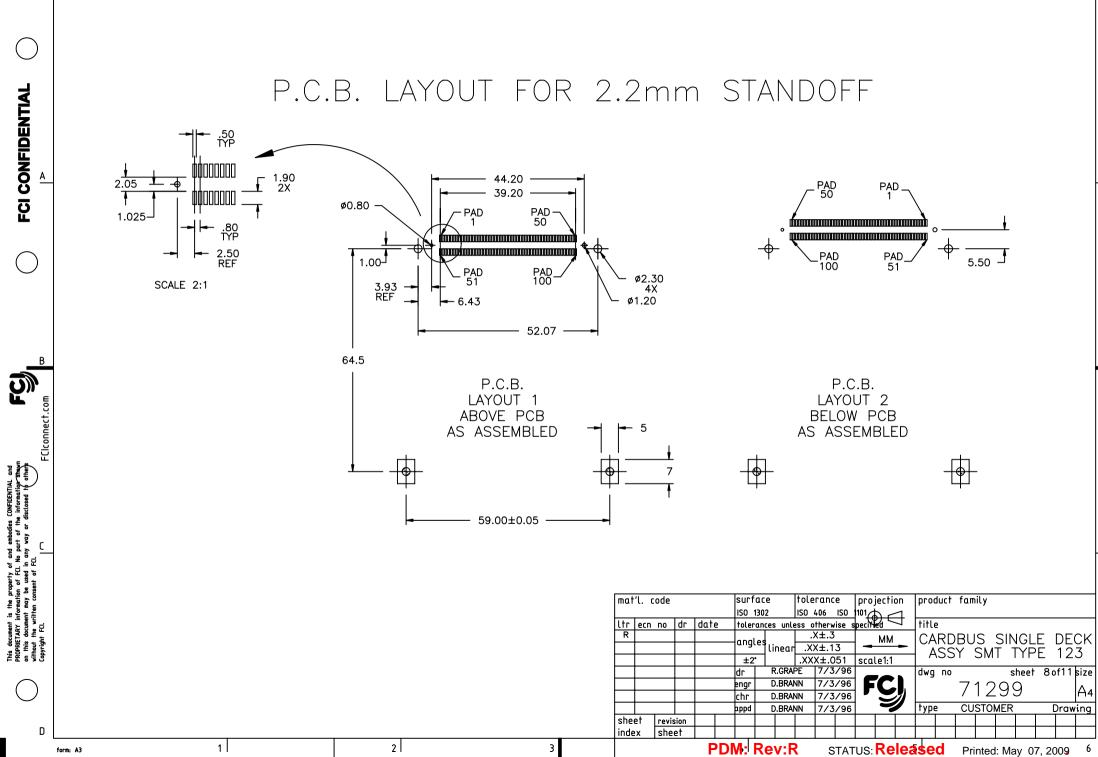
Α











11

213

Printed: May 07, 2009

5 I

С

6

<u>A</u>

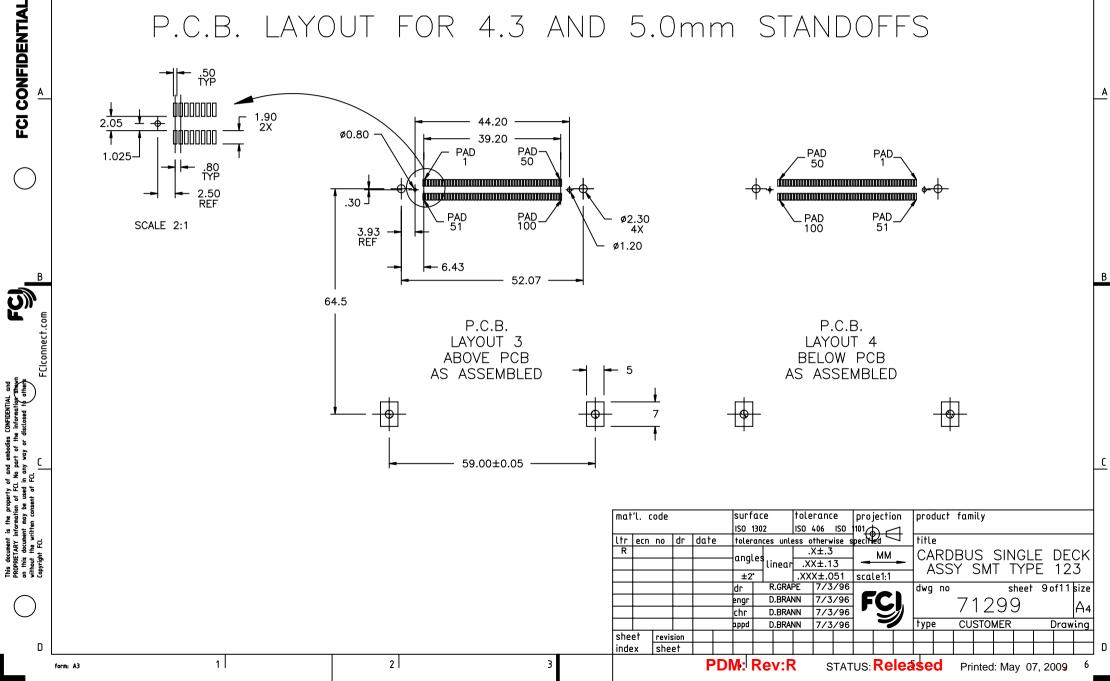
P.C.B. LAYOUT FOR 4.3 AND 5.0mm STANDOFFS

5 I

6

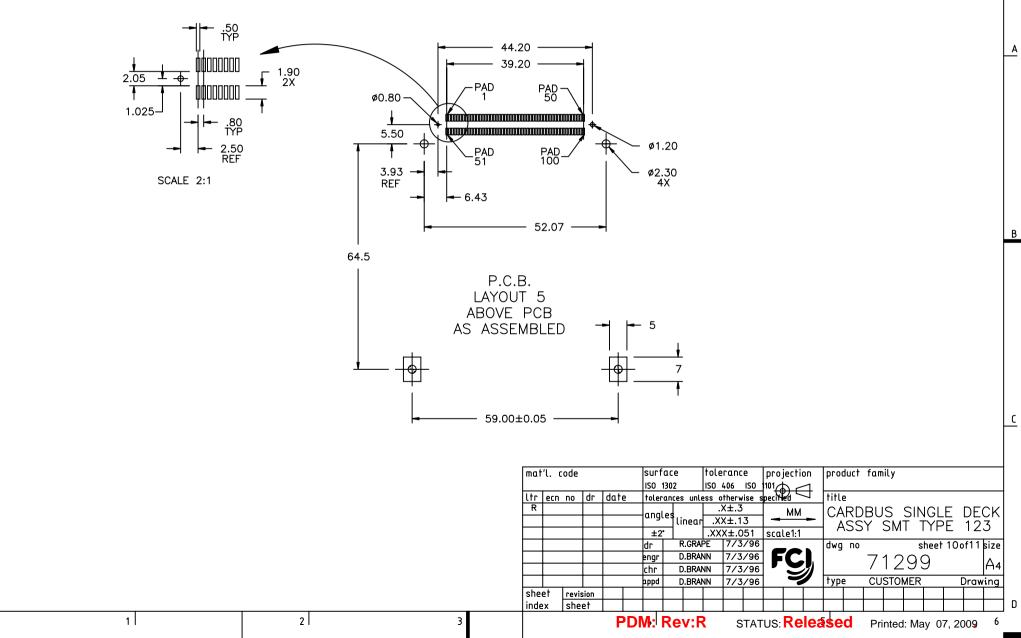
213

11



P.C.B. LAYOUT FOR Omm STANDOFF

213



5 j

6

4

FCI CONFIDENTIAL

11

Fclconnect.com

property of and embodies CONFIDENTIAL and tion of FCI. No part of the information Thayn r be used in any way or disclosed to others onsent of FCI.

This document is the property PROPRIETARY information of F on this document may be used without the written consent o Copyright FCL.

D

form: A3

D 6

В