E core chokes

Rated voltage 250 VAC Rated current 0.3 to 1.8 A Rated inductance 3.3 to 100 mH

Construction

- Current-compensated double choke with closed E ferrite core
- Closed PETP coil former with 4 sections
- Without encapsulation
- 2-section winding
- Clearances >2.5 mm, creepage distances >3 mm

Features

- Coil former flame-retardant as per UL 94 V-0
- High resonance frequency due to 2-section winding
- High pulse strength
- Low whirring noise
- Approx. 2% stray inductance for symmetrical interference suppression

Applications

- Electronic ballasts for lamps
- Switch-mode power supplies for consumer electronics

Terminals

- Pins lead-free tinned
- Lead spacing 10 x 10 mm

Marking

Manufacturer, rated current, rated inductance, ordering code, date of manufacture

Approvals

Approval marks	Standards
10	EN 60938-2
71	UL 1283



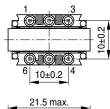
B82731T

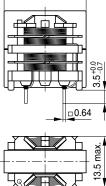


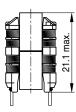


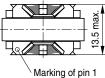
E core chokes

Dimensional drawing and pin configuration



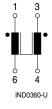








IND0359-Z-E



ø1.45±0.05



Recommended hole arrangement (view in mounting direction) IND0361-L-E

General technical data

Rated voltage V _R	250 VAC	
Test voltage V _{test}	1500 VAC, 2 s (line/line)	
Rated current I _R	Referred to 50 Hz and 40 °C ambient temperature	
Rated inductance L _R	Measured at 20 °C, measuring current 0.1mA, measuring frequency 10 kHz (specified per winding)	
Inductance tolerance	-30/+50%	
Inductance decrease $\Delta L/L_0$	<10% at DC magnetic bias with I _R	
Climatic category	40/125/56 (-40/+125/56 days damp heat test) to EN 60068-1	
Weight	Approx. 15 g	

B82731T



E core chokes

Characteristics and ordering codes

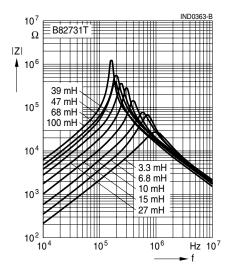
I _R A	L _R mH	L _{stray, typ} μΗ	${\sf R}_{typ}$ m Ω	Ordering code
0.3	100	2000	6600	B82731T2301A020
0.35	68	1300	4400	B82731T2351A020
0.45	47	950	2800	B82731T2451A020
0.55	39	800	2200	B82731T2551A020
0.65	27	550	1600	B82731T2651A020
0.8	15	300	950	B82731T2801A020
1.0	10	200	630	B82731T2102A020
1.3	6.8	140	370	B82731T2132A020
1.8	3.3	65	200	B82731T2182A020

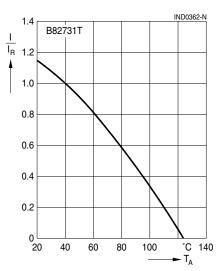
Impedance |Z| versus frequency f

(measured with windings in parallel)

Current derating I/I_R

versus ambient temperature T_A







E core chokes

B82731T

Published by EPCOS AG Corporate Communications, P.O. Box 80 17 09, 81617 Munich, GERMANY ☎ ++49 89 636 09, FAX (0 89) 636-2 26 89

© EPCOS AG 2004. Reproduction, publication and dissemination of this brochure and the information contained therein without EPCOS' prior express consent is prohibited.

Purchase orders are subject to the General Conditions for the Supply of Products and Services of the Electrical and Electronics Industry recommended by the ZVEI (German Electrical and Electronic Manufacturers' Association), unless otherwise agreed.

This brochure replaces the previous edition.

For questions on technology, prices and delivery please contact the Sales Offices of EPCOS AG or the international Representatives.

Due to technical requirements components may contain dangerous substances. For information on the type in question please also contact one of our Sales Offices.

4