EAO – Your Expert Partner for Human Machine Interfaces

732-.401-W0 - Keylock switch actuator 3 positions square

732-.401-W0 - Keylock switch actuator 3 positions square



Attention: The preview is based on a sample product. This can differ from your current configuration.

Mounting cut-out Design

21 mm x 21 mm flush

24 mm x 24 mm

square

0,023 kg

IP65

Front Front dimension Front shape

Other Attributes Weight

Operating-/Indication part Switching angle

IP-Rating Front protection

Connection Method Terminal

Solder 2.8 x 0.5 mm

Actuator Switching action

Switching element

Rotary positions Switching system Contacts Switching current Contact material Switching voltage 3 Snap-action switching element 2 NC + 2 NO 5 A

Momentary - Rest(a) - Momentary

250 V AC

Function

Keylock switch

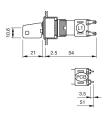
eao

Stand: 03.01.2021

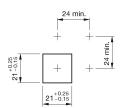
EAO – Your Expert Partner for Human Machine Interfaces

732-.401-W0 - Keylock switch actuator 3 positions square

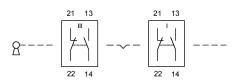
Dimensions



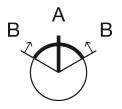
Mounting cut-outs



Wiring diagram



Switching positions



Additional information Standard lock B2 300

Further lock numbers see «Technical data»

Legend

Contacts: NC = Normally closed, NO = Normally open Switching action: A = Rest, B = Momentary

Stand: 03.01.2021

