# EAO – Your Expert Partner for **Human Machine Interfaces**

### 14-135.025K2 - Keylock switch actuator 2 positions

## 14-135.025K2 - Keylock switch actuator 2 positions



Attention: The preview is based on a sample product. This can differ from your current configuration.

Mounting

 $\begin{array}{ll} \text{Design} & \text{flush} \\ \text{Mounting cut-out} & \varnothing \ 30,5 \ \text{mm} \end{array}$ 

**Front** 

Front dimension Ø 35 mm Front shape round

Other Attributes

Weight 0,029 kg

Operating-/Indication part

Switching angle 90° right

**IP-Rating** 

Front protection IP65

**Connection Method** 

Terminal Solder

**Actuator** 

Switching action Rest(a) - Maintain(a)

Switching element

Rotary positions

Switching system Snap-action switching element

Contacts 1 NC + 1 NO

Switching current

Contact material Switching voltage 250 V AC

Function Keylock switch

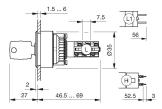
eao 🔳

Stand: 03.01.2021

# EAO – Your Expert Partner for **Human Machine Interfaces**

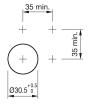
### 14-135.025K2 - Keylock switch actuator 2 positions

#### **Dimensions**

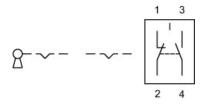


L = Solder terminal

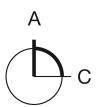
#### **Mounting cut-outs**



#### Wiring diagram



#### **Switching positions**



#### **Additional information**

Lock numbers 1001, lock type KABA Two keys are supplied with each keylock switch. Optional lock numbers on request

#### Legend

Contacts: NC = Normally closed, NO = Normally open Switching action: A = Rest, C = Maintained

eao 🔳

Stand: 03.01.2021