Additional Resources: Product Page | 3D Model | PCB Footprint

# **CUI** DEVICES

**date** 10/01/2020

page 1 of 4

SERIES: RDS-74R-508 | DESCRIPTION: ROTARY DIP SWITCH

#### **FEATURES**

- 10 and 16 positions
- flat actuator
- right angle
- 5.08 mm pitch







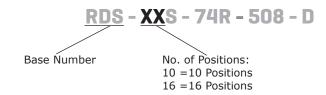
### **SPECIFICATIONS**

parameter	conditions/description	min	typ	max	units
rated voltage	switching non-switching			42 42	Vdc Vdc
rated current	switching non-switching			100 400	mA mA
withstanding voltage	for 1 minute		250		Vac
contact resistance				80	mΩ
insulation resistance	at 250 Vdc	100			MΩ
operating torque		90	120	150	gf*cm
actuator travel	continuous rotation		360		degrees
operating temperature		-60		125	°C
storage temperature		-60		125	°C
life	at rated voltage, current, 15~20 cycles/minute		25,000		steps
flammability rating	UL94V-0				
RoHS	yes				
IP level	IP67 (IEC 60529:2001)				

## **SOLDERABILITY**

parameter	conditions/description	min	typ	max	units
hand soldering	for maximum 3 seconds			350	°C
wave soldering	for maximum 5 seconds			280	°C

### **PART NUMBER KEY**



cuidevices.com

date 10/01/2020 | page 2 of 4

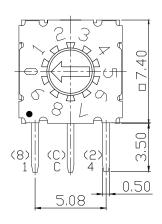
# **MECHANICAL DRAWING**

units: mm

tolerance: ±0.3 mm unless otherwise noted

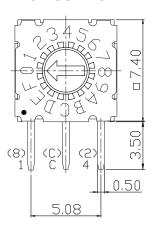
DESCRIPTION	MATERIAL	PLATING/COLOR
actuator	LCP (UL94V-0)	red (10 position) gray (16 position)
housing	LCP (UL94V-0)	black
face plate	stainless steel	
terminals	copper alloy	gold
	actuator housing face plate	actuator LCP (UL94V-0) housing LCP (UL94V-0) face plate stainless steel

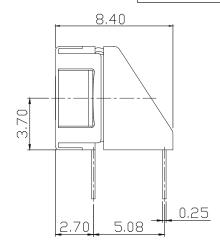
#### **10 POSITION**

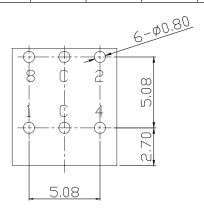


ON	0					
OFF •			CODE			
TYPE		POS	1	2	4	8
		0	•	•	•	•
		1	0	•	•	•
	10 STEP	2	•	0	•	•
		3	0	0	•	•
		4	•	•	0	•
		5	0	•	0	•
		6	•	0	0	•
		7	0	0	0	•
		8	•	•	•	0
		9	0	•	•	0
		Α	•	0	•	0
16 6750		В	0	0	•	0
		С	•	•	0	0
	16 STEP	D	0	•	0	0
		Е	•	0	0	0
		F	0	0	0	0

#### **16 POSITION**







Recommended PCB Layout Top View

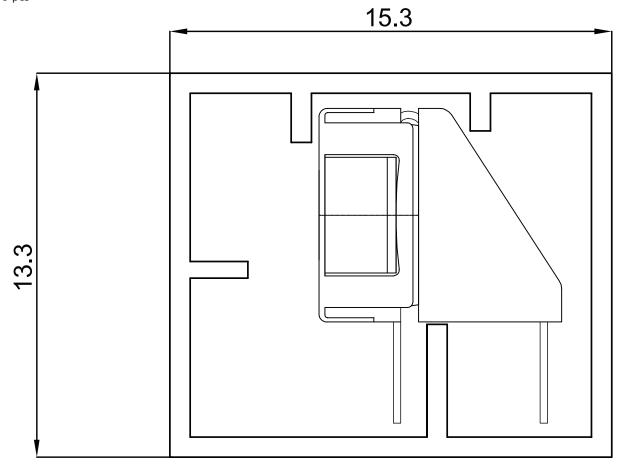
Additional Resources: Product Page | 3D Model | PCB Footprint

CUI Devices | SERIES: RDS-74R-508 | DESCRIPTION: ROTARY DIP SWITCH date 10/01/2020 | page 3 of 4

# **PACKAGING**

units: mm

Tube Size:  $15.30 \times 13.30 \times 540 \,$  mm Tube QTY: 70 pcs



Additional Resources: Product Page | 3D Model | PCB Footprint

CUI Devices | SERIES: RDS-74R-508 | DESCRIPTION: ROTARY DIP SWITCH date 10/01/2020 | page 4 of 4

#### **REVISION HISTORY**

rev.	description	date	
1.0	initial release	10/01/2020	

The revision history provided is for informational purposes only and is believed to be accurate.

# **CUI** DEVICES

CUI Devices offers a one (1) year limited warranty. Complete warranty information is listed on our website.

CUI Devices reserves the right to make changes to the product at any time without notice. Information provided by CUI Devices is believed to be accurate and reliable. However, no responsibility is assumed by CUI Devices for its use, nor for any infringements of patents or other rights of third parties which may result from its use.

CUI Devices products are not authorized or warranted for use as critical components in equipment that requires an extremely high level of reliability. A critical component is any component of a life support device or system whose failure to perform can be reasonably expected to cause the failure of the life support device or system, or to affect its safety or effectiveness.

cuidevices.com