

■ Features

• Power Rating: 80W

• Input Voltage: 100-277Vac

- Constant current design
- Fixed output current(300mA-2000mA)
- Efficiency to 88%
- 0-10V/PWM/RX Dimming
- Dimming range 0-100%
- Dim-to-off
- OCP, SCP
- UL Class P / Class 2
- IP20
- 5-year warranty
- Surge Protection level L-N: 1kv

Application

- Indoor or outdoor lights
- Dry or Damp locations
- **Model List***(See part number scheme for model number details)

	Model Number	Input	Output	Output	Output	Output	Efficiency	Certification	
Wiodel Number		Voltage Range	Power	Voltage	Current Min.	Current Max.	Efficiency	Certification	
	LFWCD080S030SS-PM	100-277Vac	80W	25-40V	300mA	300mA	88%	UL	
	LFWCD080S040SS-PM	100-277Vac	80W	25-40V	400mA	400mA	88%	UL	
	LFWCD080S050SS-PM	100-277Vac	80W	25-40V	500mA	500mA	88%	UL	
	LFWCD080S060SS-PM	100-277Vac	80W	25-40V	600mA	600mA	88%	UL	
	LFWCD080S070SS-PM	100-277Vac	80W	25-40V	700mA	700mA	88%	UL	
	LFWCD080S080SS-PM	100-277Vac	80W	25-40V	800mA	800mA	88%	UL	
	LFWCD080S090SS-PM	100-277Vac	80W	25-40V	900mA	900mA	88%	UL	
	LFWCD080S100SS-PM	100-277Vac	80W	25-40V	1000mA	1000mA	88%	UL	
	LFWCD080S110SS-PM	100-277Vac	80W	25-40V	1100mA	1100mA	88%	UL	
	LFWCD080S120SS-PM	100-277Vac	80W	25-40V	1200mA	1200mA	88%	UL	
	LFWCD080S130SS-PM	100-277Vac	80W	25-40V	1300mA	1300mA	88%	UL	
	LFWCD080S140SS-PM	100-277Vac	80W	25-40V	1400mA	1400mA	88%	UL	
	LFWCD080S150SS-PM	100-277Vac	80W	25-40V	1500mA	1500mA	88%	UL	
	LFWCD080S160SS-PM	100-277Vac	80W	25-40V	1600mA	1600mA	88%	UL	
	LFWCD080S170SS-PM	100-277Vac	80W	25-40V	1700mA	1700mA	88%	UL	
	LFWCD080S180SS-PM	100-277Vac	80W	25-40V	1800mA	1800mA	88%	UL	
	LFWCD080S190SS-PM	100-277Vac	80W	25-40V	1900mA	1900mA	88%	UL	
	LFWCD080S200SS-PM	100-277Vac	80W	25-40V	2000mA	2000mA	88%	UL	

RoHS Compliant



*Product images are for illustrative purposes only and may vary from actual design.

Technical Sales / Customer Service: +1-818-338-7788 • Email: <u>sales@autec.com</u> 31328 Via Colinas Suite 102 • Westlake Village, CA 91362 USA • <u>www.autec.com</u>

February 5, 2019 1 / 4



■ Technical Data

Input voltage range	100-277Vac						
Frequency	47-63Hz						
Power factor	> 0.9 under 120~277Vac input with 80~100% load condition (for all output currents)						
THD	<15% under 120~277Vac input with 80~100% load condition (for all output currents)						
Current accuracy	±3%						
Efficiency	87%@100-277Vac & 100% load (see charts)						
Output Voltage	25-40V						
Protection	Open circuit protection: Hiccup mode. Protection will trigger when load voltage exceeds specified output voltage and will auto recover after the fault mode is removed. Short circuit protection: Hiccup mode. Protection will trigger when short circuit and will auto recover after the fault mode is removed.						
Dimensions LxWxH	180x76x33mm						
Weight	TBD						
Packing	28pcs/carton; Carton 485x342x201mm						

■ Safety Compliance

Safety Standard	GB19510.1, GB19510.14; EN61347-1, EN61347-2-13; UL8750, CSA C22.2 No. 250.13-12					
Dielectric Strength	I/P-OP:3750Vac/5mA/60S					
Insulation Resistance	I/P-O/P: > 10M Ohms/500Vdc/25°C/70% RH					
Leakage Current	The leakage current shall be less than 0.25mA for Class 2 at maximum input voltage					
EMI	GB17743, GB17625.1; EN55015, EN61000-3-2, EN61000-3-3					
EMS	EN61000-4-2,3,4,5,6,8,11, EN61547					

Notes:

- 1. The parameters above including the power factor, THD, efficiency are all tested under the ambient temperature 25°C and humidity 50%, AC input 230V and 90% output load.
- 2. lo is rated output current.

■ Dimming Features

Dimmi	Dimming Function		0-10V			PWM			RX			
ווווווווו			✓			✓			√			
%	0	10	20	30	40	50	60	70	80	90	100	open
0-10V	0	9.4%	21.65%	33.23%	45.29%	57.64%	69.8%	82.05%	94.01%	100%	100%	100%
PWM	0	10.92%	25.54%	39.31%	52.04%	64%	75.02%	85.37%	94.58%	100%	100%	100%
RX	0	9.4%	21.65%	32.23%	45.29%	57.64%	69.8%	82.05%	94.01%	100%	100%	100%

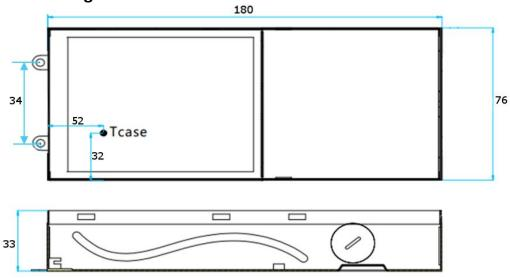
Notes:

- 1. % refers to the percentage of the dimming signal.
- 2. 0-10V, PWM, RX refers to three different dimming functions, the percentage of the output current for the corresponding dimming signal percentages.

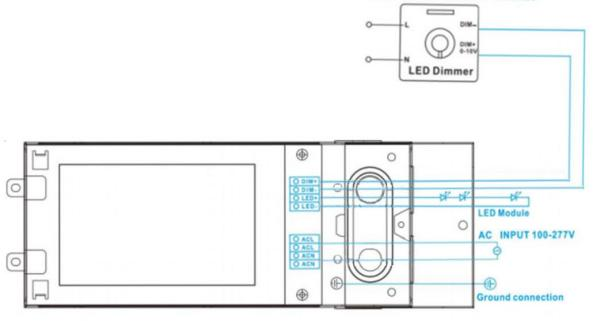
Technical Sales / Customer Service: +1-818-338-7788 • Email: sales@autec.com
31328 Via Colinas Suite 102 • Westlake Village, CA 91362 USA • www.autec.com
February 5, 2019



■ Mechanical Diagram



Control Mode: 0-10V/PWM/RX



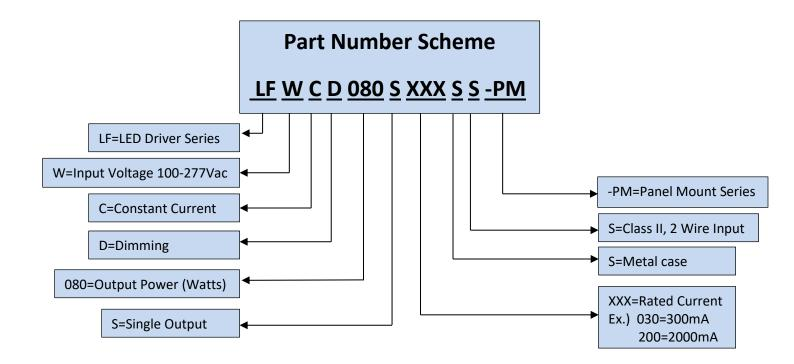
Technical Sales / Customer Service:

+1-818-338-7788

Email: sales@autec.com

31328 Via Colinas Suite 102 • Westlake Village, CA 91362 USA • www.autec.com February 5, 2019





*Product images are for illustrative purposes only and may vary from actual design.

*Specifications are subject to change without notice. Autec is not responsible for issues arising from errors or omissions.

Technical Sales / Customer Service: +1-818-338-7788 • Email: sales@autec.com
31328 Via Colinas Suite 102 • Westlake Village, CA 91362 USA
February 5, 2019
4 / 4